

Erin Beyer, PhD. Kansas State University

CARCASS QUALITY AND MARKETING



Pricing for Each Species

- Lamb
 - Cutability/maturity
- Beef
 - Quality
 - Cutability
- Pork
 - Cutability
 - % Fat Free Lean







WHY DO PEOPLE EAT BEEF?

- Price for beef is higher than all other meat products
- Yet, consumers continue to demand and purchase beef products
- This indicates consumers are unwilling to substitute other meats for beef
- Beef provides consumers with a high level of <u>eating satisfaction</u> that is unique from other meats







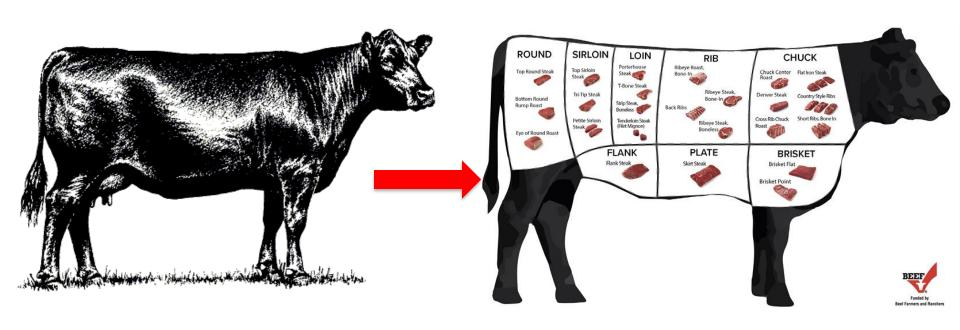
How to Price on the Grid

Rase	Price	(\$/cwt.)	
2436	11100	(W) C AA C')	

			2400	rnce (φ/c)		Commercial/	Dark Cutter/ Blood
_	Prime	Choice +/o	Choice -	Select	Standard	Utility	Splash/Callus
YG 1	\$293	\$283	\$277	\$247	\$240	\$233	\$237
YG 2	\$291	\$281	\$275	\$245	\$238	\$233	\$237
YG 3	\$289	\$279	\$273	\$243	\$236	\$233	\$237
YG 4	\$278	\$267	\$261	\$232	\$224	\$221	\$225
YG 5	\$272	\$262	\$256	\$226	\$219	\$216	\$219



Beef Cattle to Beef Carcass





BEEF GRADING

Beef Grading:

- Dual system
- Quality Grades for Predicting Eating quality
- Yield Grades for predicting cutability







Beef Carcass Pricing

Three main methods:

- Live
- Carcass
- Grid
 - Quality grades
 - Yield grades
 - Premiums and discounts



Quality Grades

Predict eating experience for consumers

- A maturity carcasses:
 - USDA Prime
 - USDA Choice
 - USDA Select
 - USDA Standard
- USDA Commercial, Utility, Cutter, Canner



Quality Grades











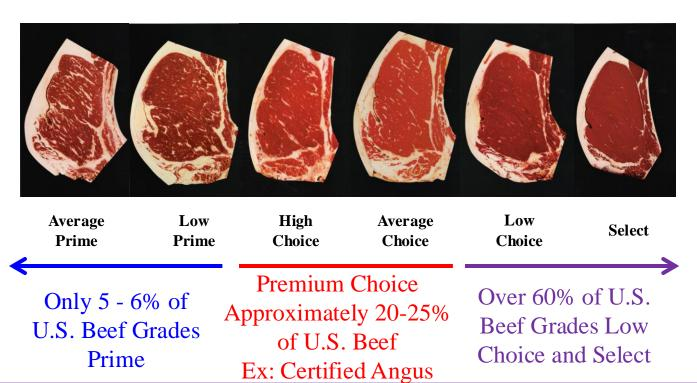






QUALITY GRADE

Marbling



KANSAS STATE

Beef

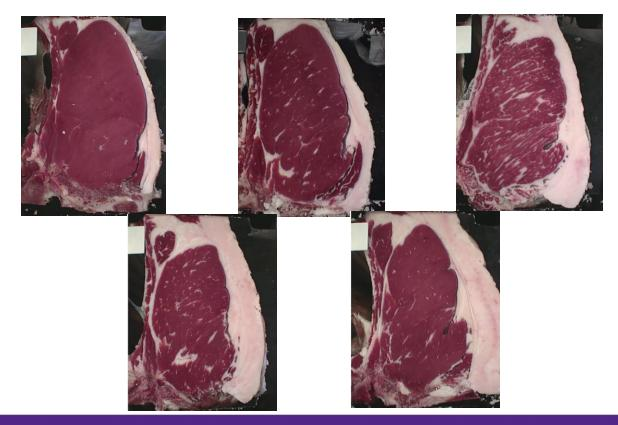
Yield Grades

- Predict cutability and percentage of closely trimmed retail cuts
- Yield Grades
 - -1 (<52.3%)
 - -2 (52.3-50.0%)
 - -3 (50.0-47.7%)
 - -4 (47.7-45.4%)
 - -5 (>45.4%)

Decrease in yield



Yield Grades













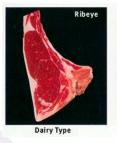
Premiums

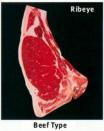


Premiums

- Age and Source verified
 - Increased value of \$4-25/hd depending upon time of year
- "Natural"
 - \$33.45/cwt premium
- NHTC (Non-hormone treated cattle)
 - \$22.00/cwt
- Certified programs (CAB)
 - \$5.14/cwt in increased value
- Organic
 - \$400-600/hd (this is also close to the breakeven)

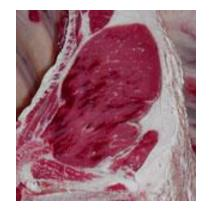












Discounts



Carcass Bruising





Why discounted?

- Loss of product
- Damage to primals, subprimals
- Will not meet specifications



Carcass Weights

Average US Discounts for weight

- 4-500 lb HCW -\$29.29

- 500-550 lb HCW -\$22.64

- 550-600 lb HCW -\$11.57

− 900-1000 lb HCW -\$1.00

- 1000-1050 lb HCW -\$5.00

- 1050+ lb HCW -\$16.00

Carcass Weight

- Why discounted?
 - Plants were built when carcasses weighed 650 pounds
 - Things break
 - Carcasses drag the ground
- Why discounted?
 - 700 lb carcass = 12.2 inch REA, 12.5 pound ribeye roll
 - 1100 lb carcass = 17 inch REA, 17.0 pound ribeye roll
 - Ineligible for some boxed beef programs!



C-E Maturity (Old Carcasses)

- Average discount is -\$37.78/cwt
- Why discounted?
 - Generally, from > 30 mo. cattle
 - Not eligible to be graded, Select,
 Choice, or Prime
 - Meat from older cattle is tougher and less palatable





Cattle > 30 months

- Average discount is -\$20.00/cwt
- Why discounted?
 - BSE!
 - Cattle over 30 months must be tracked and processed differently
 - Potential for grade reduction
 - Limited export opportunities



Dark Cutting Carcasses

- Average discount is -\$34.58/cwt
- What is dark cutting?
 - Intermediate to long term stress causes muscles to lose energy (glycogen)
 - The meat ranges from "muddy" to dark
- Why discounted?
 - Consumers want bright red beef at retail
 - Must go into a value-added product, or food service







Blood Splashed Lean

- Average discount -\$35/cwt
- What is blood splashed lean?
 - Excessive stun to stick time
 - Residual blood causes a spotted appearance
- Why discounted?
 - Can't be sold at retail
 - Not eligible for premium programs



How to Price on the Grid

Rase	Price	(\$/cwt.)
Dase	11100	(W/CVVC.)

				, ,	,		Dark Cutter/
						Commercial/	Blood
	Prime	Choice +/o	Choice -	Select	Standard	Utility	Splash/Callus
YG 1	\$293	\$283	\$277	\$247	\$240	\$233	\$237
YG 2	\$291	\$281	\$275	\$245	\$238	\$233	\$237
YG 3	\$289	\$279	\$273	\$243	\$236	\$233	\$237
YG 4	\$278	\$267	\$261	\$232	\$224	\$221	\$225
YG 5	\$272	\$262	\$256	\$226	\$219	\$216	\$219



Example

Carcass Example: Prime, YG 4.1, Over 30 Mo

- Base: \$293.43
- Prime: \$37.54
- Yield Grade 4.1: -\$15
- 30 Month: -\$20
- Weight 919: 0
- Total: \$295.97/cwt



Thank you!

Contact with any questions:

Dr. Erin Beyer

erbeyer@ksu.edu

832-276-3350

